

Mastersizer 3000

Smarter particle sizing



Welcome to the next generation

Innovative and practical design

Rapid, reliable particle size measurements made easy.

The Mastersizer 3000 is the latest generation of the world's most widespread particle sizing instrument, used by many thousands of companies and research institutes across a wide range of industries.

Malvern Panalytical's considerable experience and applications knowhow has gone into every stage of the design of the Mastersizer 3000 instrument, from fundamental particle sizing performance right through to user ergonomics and method advice.





Innovative design

Industry-leading design and ergonomics means the Mastersizer 3000 combines a stylish modern look with practicality in a compact footprint, giving maximum value from both your instrument investment and precious laboratory space.

Impressive particle sizing performance

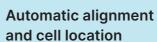
A completely new optical core design delivers fast measurement times for high sample throughput and a measurement size range from 10nm to 3.5mm. Combined with a range of wet and dry dispersion accessories this opens up more applications than ever before.

Software that eases your workload

More than ever, users want instruments that are easy to use and don't require a high level of expertise to get good results. The Mastersizer 3000 software delivers a modern intuitive interface, streamlined method development and expert advice on your results.



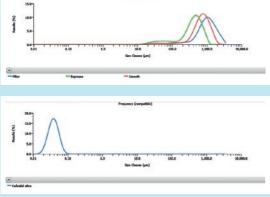
The footprint of the instrument is only 69 cm x 30 cm, ensuring efficient use and productivity from your valuable bench space. The equally compact wet and dry dispersion accessories use common sample measurement cells for the same type of dispersion, further reducing the footprint required for multi- measurement cell has an auto locking accessory systems.



Correct optical alignment is critical to getting accurate and repeatable particle size results. The Mastersizer 3000 ensures this by using an autoalignment procedure before every measurement. To provide further measurement security, the sample mechanism to ensure that the cell is correctly seated every time it is inserted into the instrument.









Easy access for cleaning

The sample measurement cells feature a quick-release window sealing mechanism allowing quick access to the windows without any special tools. This makes cleaning the sample windows extremely easy, improving productivity and ensuring regular maintenance of the instrument for best performance.



Class-leading particle sizing performance

The Mastersizer 3000 uses the technique of laser diffraction to measure particle size distributions from 10 nm up to 3.5 mm.

Laser diffraction

In a laser diffraction measurement a laser beam passes through a dispersed particulate sample and the angular variation in intensity of the scattered light is measured. Large particles scatter light at small angles relative to the laser beam and small particles scatter light at large angles. The angular scattering intensity data is then analyzed to calculate the size of the particles that created the scattering pattern using the Mie theory of light scattering. The particle size is reported as a volume equivalent sphere diameter.

Wide dynamic range

The patented folded optical design in the Mastersizer 3000 provides an impressive particle size range from 10 nm up to 3.5 mm using a single optical measurement path. The Mastersizer 3000 uses a sequential combination of measurements with red and blue light sources to measure across the entire particle size range. Measurement of large particulates is

provided by an advanced focal plane detector design able to resolve very small diffraction angles. Sensitivity to sub 100 nm particles, scattering light at wide angles, is achieved using advanced optics and a powerful 10 mW solid state blue light source.



Small angle scattering

Large angle scattering

Software that eases your workload

With ever more demands placed on both instruments and users, software that is intuitive and easy to use is an essential requirement in the modern busy laboratory environment.

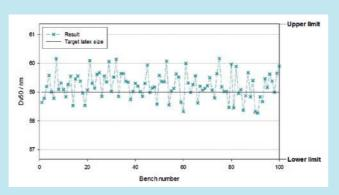
The Mastersizer 3000 software guides users through every

		Edit Create Vi average su	ew SOP Optical immary opti	Exproperty	evious result tract SOP ew SOP History	
Default	cord View Malvern					• ×
Drag colu	Wet Dispersion Examp				₹ ₹	©
Reco	A Measurement Date Ti	Sample Name	Dx (10) (µm)	Dx (50) (µm)	Dx (90) (µm)	
2	04/10/2011 17:16:27	sample 1 (before sonication)	4.00	22.1	85.7	
3	04/10/2011 17:16:34	sample 1 (before sonication)	3.90	20.6	83.1	
4	04/10/2011 17:16:41	sample 1 (before sonication)	3.82	19.3	80.1	
5	04/10/2011 17:16:47	sample 1 (before sonication)	3.75	17.9	73.8	
6	04/10/2011 17:17:16	sample 1 (during sonication)	2.88	7.14	45.9	
7	04/10/2011 17:17:22	sample 1 (during sonication)	2.55	4.92	30.6	
8	04/10/2011 17:17:29	sample 1 (during sonication)	2.38	4.21	20.0	
9	04/10/2011 17:17:36	sample 1 (during sonication)	2.07	3.76	9.12	
10	04/10/2011 17:17:43	sample 1 (during sonication)	1.93	3.54	6.80	
11	04/10/2011 17:17:51	sample 1 (during sonication)	1.81	3.39	6.12	
12	04/10/2011 17:17:58	sample 1 (during sonication)	1.70	3.26	5.55	
13	04/10/2011 17:18:05	sample 1 (during sonication)	1.63	3.22	5.45	
14	04/10/2011 17:18:11	sample 1 (during sonication)	1.56	3.18	5.38	
15	04/10/2011 17:18:18	sample 1 (after sonication)	1.51	3.15	5.32	
16	04/10/2011 17:18:27	sample 1 (after sonication)	1.53	3.17	5.35	
17	04/10/2011 17:18:34	sample 1 (after sonication)	1.53	3.17	5.35	
18	04/10/2011 17:18:41	sample 1 (after sonication)	1.53	3.17	5.35	
19	04/10/2011 17:18:48	sample 1 (after sonication)	1.53	3.17	5.35	
4					1	•

Verifiable accuracy and repeatability

Mastersizer particle size analyzers are used on a daily basis in production critical environments around the world. The Mastersizer 3000 delivers verifiable particle sizing performance that you can rely on:

- 0.6% accuracy for polystyrene latex standard measurements
- Repeatability on polystyrene latex standards better than 0.5%
- Reproducibility on polydisperse standards better than 1%, exceeding ISO 13320:2009 and USP <429> recommendations.



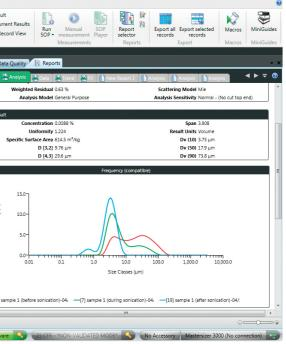
Reproducibility of 100 production instruments on 60 nm latex

Incident light



Optical Property Optimizer Interface

stage of a measurement, from method development to result reporting, reducing training requirements and making particle size measurement fast and routine.



Key features that make good quality particle size measurements easier than ever before:

- Intuitive look and feel based
 upon the latest software tools
- Rapid method development with the measurement manager dash board
- Simple, customizable reporting to present your data the way you want it
- Method development and support tools, including a unique optical property optimizer
- Analysis modes for previous
 Mastersizer systems are
 provided, making method and
 specification transfer easy.

Streamlined method development

The ability to view how the particle size result changes with dispersion conditions is an essential element to rapid method development within ISO and USP guidelines.

6

With the measurement manager window, the user can observe, control and optimise measurement conditions in real time, making the method development process as efficient and straightforward as possible.



Built-in expertise

It is good experimental practice to verify the quality of any measurements made in order to ensure the robustness of your results. Recognizing that not everyone can or wants to be an expert in laser diffraction measurements, we have incorporated a data quality expert within the software that will give you an objective assessment of the measurement quality together with practical advice on how to improve the measurement process. This includes ISO 13320:2009 and UPS <429> measurement stability criteria as well as individual measurement criteria as developed by our highly experienced in-house laser diffraction applications team.



Mastersizer 3000E

Entry level flexibility to suit your application and budget

The Mastersizer 3000 is highly regarded as being the premier instrument on the market for design, performance and software user experience. We realise, however, that not every customer needs or can afford all the functionality that the Mastersizer 3000 offers. The Mastersizer 3000E is an entry level addition to the Mastersizer product family based upon the proven design of the Mastersizer 3000 but with more basic performance and software functionality.

The Mastersizer 3000E instrument is available with two different software package levels:

Mastersizer 3000E Basic

- Automated wet sample dispersion units supported



- Particle size range from 0.1 1000 µm
- · Manual wet and dry dispersion units only
- Basic software with updates and bug fixes only
- Anytime upgrade option to Mastersizer 3000E Extended.

Mastersizer 3000E Extended

- Particle size range from 0.1 1000 μm
- Advanced software functionality with updates, bug fixes and upgrades.

Mastersizer 3000 **Product family comparison**

The following quick reference table has been put together to help you choose which instrument in the Mastersizer 3000 product family is most suitable for your application.

Specification comparison	Mastersizer 3000E Basic Software	Mastersizer 3000E Extended Software	Mastersizer 3000
Hardware			
Particle size range	0.1 μm to 1000 μm	0.1 µm to 1000 µm	10 nm to 3500 µm
Manual wet dispersion units (Hydro EV, SM and SV)	\checkmark	\checkmark	\checkmark
Manual dry powder dispersion unit (Aero M)	\checkmark	\checkmark	
Automated wet dispersion units (Hydro MV and LV)		\checkmark	\checkmark
Automated dry powder dispersion unit (Aero S)			√
Software			
SOP operation	√	√	√
Customisable reporting	\checkmark	✓	✓
Entry level legacy system result compatibility tools	√	√	√
Software bug fixes	\checkmark	✓	✓
Advanced method development and comparison tools		✓	✓
Advanced data quality assessment and reporting tools		✓	✓
Advanced measurement manager functions		✓	✓
Measurement sequencing / SOP player tool		✓	✓
New feature additions and upgrades		√	\checkmark
Ability to use the software on multiple workstations		\checkmark	\checkmark
User workspace functions		√	√
IQ/OQ Validation			√
21 CFR Part 11 support			\checkmark

Main system specifications

Parameters measured	Materials		
Particle size distribution	Suspensions, emulsions, dry powders		
General			
Principle	Laser light scattering		
Analysis	Mie and Fraunhofer scattering		
Data acquisition rate	10 kHz		
Typical measurement time	<10 sec		
Optics	Mastersizer 3000	Mastersizer 3000E	
Red light source	Max. 4 mW He-Ne, 632.8 nm	Max. 4 mW He-Ne, 632.8 nm	
Blue light source	Nominal 10mW LED, 470nm	None	
Lens arrangement	Reverse Fourier (convergent beam)	Reverse Fourier (convergent beam)	
Effective focal length	300 mm	300 mm	
Detector			
Arrangement	Log-spaced array	Log-spaced array	
Angular range	0.015 - 144 degrees	0.032 - 60 degrees	
Alignment	Automatic	Automatic	
Size			
Size range	10 nm - 3.5 mm *	0.1 to 1000 μm *	
Number of size classes	100 (user adjustable)	100 (user adjustable)	
Accuracy	0.6% **	0.6% **	
Repeatability	Better than 0.5% variation *	Better than 0.5% variation *	
Reproducibility	Better than 1% variation *	Better than 1% variation *	
Software			
21 CFR Part 11	Enables an operating mode that assists with ER/ES compliance	-	
System compliance			
Laser class	Class 1, IEC60825-1:2007 and CRF Chapter I: Sub-chap	ter J: Part 1040 (CDRH)	
Regulatory	Designed to meet RoHS and WEEE requirements CE / FCC / ICE5-003 / VCCI compliant. Designed to meet C-Tick		
Optics			
Dimensions	690 mm x 300 mm x 450 mm (L x W x H)		
Mass	30 kg		
System			
Supply voltage	100/240V, 50/60Hz		
Product storage temperature	-20°C to +50°C (non-condensing)		
Operational temperature range	+5°C to +40°C (non-condensing)		
Computer specification (recommended)	Software		
Computer interface	At least 1 high speed USB2 or USB 3 port required		
Operating system	Windows 7 (32 bit and 64 bit), Windows 8, Windows 8.1 and Windows 10		
Hardware specification	Hardware specification Intel Core i7 Processor, 4GB RAM, 250GB HD, CD-ROM or DVD +/-RW drive, Wide screen monitor		

Notes: *Sample and sample preparation dependent. **Accuracy defined for the measurement of monomodal latex standards. This specification accounts for the manufacturer's uncertainty in the latex size. Sample and sample preparation dependant.

L x W x H)
ing)
ng)
USB 3 port required
Windows 8, Windows 8.1 and Windows 10
AM 250GB HD, CD-ROM or DVD +/-RW drive. Wide screen

Mastersizer 3000 sample dispersion overview

Sample dispersion is controlled by a range of wet and dry dispersion units. These ensure the particles are delivered to the measurement area of the optical bench at the correct concentration and in a suitable, stable state of dispersion to make accurate and reliable particle size measurements.

Hydro - Rapid and effective wet dispersion accessories





Hydro LV - A large volume automated dispersion unit suitable for applications where sample availability is not an issue or where larger volumes are required to ensure good sampling.

Hydro MV - A medium volume automated dispersion unit specifically designed for applications where sample is in short supply and/or non-aqueous dispersants are necessary.

Setting new standards for dry powder dispersion, the Aero has been designed from the ground

up based upon fundamental powder dispersion theory. The modular design ensures rapid and reproducible dispersion of cohesive powders for both fragile and more robust materials.

Redefining dry powder

The Aero is available with two performance levels:

Aero M - entry-level, manuallyoperated dry powder dispersion unit for use with the Mastersizer 3000E

Aero S - fully automated dry powder dispersion unit for the Mastersizer 3000, designed with the flexibility to meet the widest possible range of applications.



Aero M



Aero S

and 1000mL standard laboratory beakers.



dynamic imaging, the Hydro Insight Hydro SV - A small volume dispersion allows you to see beyond particle size unit designed to enable particle size distribution to particle images and analysis when dispersant use needs to quantitative particle shape data. In be minimised or the amount of sample this way, it helps you understand your available for analysis is limited. materials, simplify your troubleshooting, and develop new methods.



Hydro EV - A unique dip-in, semiautomated wet sample dispersion unit that can be used with 250 mL, 600 mL



Hydro SM - Entry level medium volume sample measurements, suitable for applications where samples need to be dispersed in non-aqueous dispersants.

Aero S dry powder disperser

State-of-the art dry powder dispersion



Specifications*

Parameter	Specification
Measurements modes	Automated and manual measurement sequence control
Size range (dry powder mode)	0.1 - 3500 µm †
Dispersion pressure range	0 - 4 bar
Pressure setting precision	+/- 0.1 bar
Pressure setting accuracy	+/- 0.03 bar
Feed rate range	0 - 58 ms-2 (expressed as 0-100%)
Feed rate precision	+/- 2% FS
Materials in contact with sample ††	316 stainless 410 hardened stainless Borosilicate glass EPDM PTFE Polyurethane Carbon filled acetal Aluminium Neoprene
Maximum particle size	3500 µm †
Minimum time between measurements	less than 60 sec †
Dimensions	260 mm x 180 mm x 380 mm (L x W x H
Mass	10.5 kg

†Sample dependent

t+Ceramic venturi dispersers are available for use with abrasive samples *Not available for Mastersizer 3000E Basic and Extended

Aero

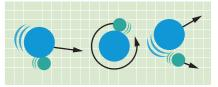
dispersion

The Aero S dry powder disperser has been developed using state-of-theart powder dispersion understanding. Modular in design, it is easily configured for different applications, delivering efficient sample dispersion for both robust and fragile materials.

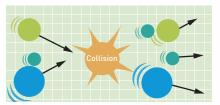
Disperse fragile and cohesive powders with ease

In a dry powder disperser, sample dispersion is achieved by accelerating the dry powder particles through a venturi using compressed air.

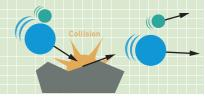
Three different dispersion mechanisms can act upon the sample:



Velocity gradients caused by shear stress



Particle-to-particle collision



Particle-to-wall collisions

The most dominant dispersion mechanism will depend upon the geometry of the disperser. The Aero S is provided with:

Standard dispersers for both cohesive and fragile particles

Impaction-based dispersers for robust, agglomerated materials.

A range of sample trays is available to ensure reproducible delivery of powders to the disperser during measurements.



Aero M dry powder disperser

Bulk dry powder dispersion

Specifications

Parameter

Measurement modes

Measurement size range

Dispersion pressure range

Pressure setting precision

Pressure setting accuracy

Materials in contact with sample ++

Feed rate range

Feed rate precision

Maximum particle size

Dimensions



Specification

0.1 - 1000 µm †

0 - 4 bar

+/- 0.1 bar

+/- 2% FS

EPDM PTFE Polyurethane Carbon filled acetal

Aluminium Neoprene

1000 µm †

316 stainless

410 hardened stainless Borosilicate glass

+/- 0.03 bar

Manual measurement sequence control

0 - 58 ms-2 (expressed as 0-100%)

260 mm x 180 mm x 380 mm (L x W x H)

The Aero M is an entry-level dry powder disperser for the Mastersizer 3000E, enabling particle size distribution measurements to be made for bulk dry powder samples. Its design achieves robust particle size measurements in industrial applications and also ensures it is easy to maintain during routine use.

The use of dry powder dispersion for particle size measurements is advantageous when measuring bulk materials, as a large mass of powder can be measured. This ensures effective sampling is achieved. In addition, dry powder dispersion avoids the need for liquid dispersants, reducing the cost of measurement and increasing sample through-put.

- distributions over a 0.1-1000 µm range
- with appropriate user prompts provided to help ensure reproducible measurements are made
- through the purchase of additional sample trays and powder hoppers
- measured through the use of ceramic venturi dispersers.



which also has an upper size limit of 1000 μ m

tt Ceramic venturi dispersers are available for use with abrasive samples

Hydro LV

Large volume wet sample dispersion



Specifications*

Parameter	Specification
Pump speed range	0-3500 rpm †
Pump speed resolution	+/- 10 rpm
Pump speed accuracy	+/- 50 rpm
Maximum flow rate	2.0 L/min †
Sonication power & frequency	40 W max, 40 kHz (nominal) †
Maximum volume	600 mL
Materials in contact with sample	316 stainless Borosilicate glass Tygon® FKM (cell seal only - FFKM up PTFE PEEK FEP Titanium Nitride Aluminium (tubing connectors Acrylic (splash guard only)
Maximum particle size	2100 µm † †
Minimum time between measurements	less than 60 sec † †
Dimensions	280 mm x 180 mm x 300 mm
Mass	5 kg

† Dispersant dependent †† Sample dependent

* Not available for Mastersizer 3000E Basic

• Measures dry powder particle size


- Manual measurement control.
- Configurable for different applications
- Abrasive samples can be

Mass 10.5 kg † Sample dependent. Relates to the use of the unit with the Mastersizer 3000E,

Minimum time between measurements less than 60 sec*

Intended for applications where sample availability is not an issue, the Hydro LV is ideal for measuring larger particles and broad size distributions, which demand larger sample volumes to ensure representative measurement.

- 600 mL dispersant volume
- Patented 40 W in-line sonication probe, for rapid agglomerate dispersion
- Powerful centrifugal pump system ensures bias-free sampling
- Automated dispersant supply
- Full software control of all measurement functions, including dispersant supply, sample dispersion and cleaning
- · Chemically compatible with a wide choice of organic and inorganic dispersants
- · Integral sample tank light.



grade available)

s only)

 $(L \times W \times H)$

Hydro MV

Medium volume automated dispersion unit



The Hydro MV is medium volume unit for the controlled, automated wet dispersion of samples for particle size analysis. Designed for applications that require smaller sample sizes, the Hydro MV is especially valuable when the supply of test material is limited or when dispersant usage must be minimized.

- 120 mL dispersant volume
- · Patented 40 W in-line sonication probe, for rapid agglomerate dispersion
- Powerful centrifugal pump system ensures bias-free sampling
- · Automated dispersant supply
- Chemically compatible with a wide choice of organic and inorganic dispersants
- · Full software control of all measurement functions, including dispersant supply, sample dispersion and cleaning
- Integral sample tank light.

Hydro Insight

A window to deeper materials insights



Specifications*

Parameter	Specification
Principle	Dynamic imaging
Illumination	Xenon Flashlamp
Detector type	CMOS Sensor
Detector	5 MP (2592 × 1944 pixels), pixel
Data acquisition rate	14 fps at 5MP (max 127fps)
Measurable size range	
Standard Magnification Lens	1 to 300µm**
Low Magnification Lens	10 to 800µm**
Size and Shape parameters	31
Typical measurement time	As per laser diffraction
Materials in contact with the sample***	Tygon® SE-200 FEP Inner lining, 316,Quartz Glass Window, Glass Plug), Perlast® G60A FFKM Seals
Regulatory	RoSH and REACH compliant.
	EMC compliance to FCC, ICES an
	LVD Safety compliance to EN sta
	21 CFR Part 11

* Wet dispersions only

** Sample dependent

*** Hydro Insight only

Specifications*

Parameter	Specification
Pump speed range	0-3500 rpm †
Pump speed resolution	+/- 10 rpm
Pump speed accuracy	+/- 50 rpm
Maximum flow rate	2.0 L/min †
Sonication power & frequency	40 W max, 40 kHz (nominal) †
Maximum volume	120 mL
Materials in contact with sample	316 stainless Borosilicate glass Tygon® FKM (cell seal only - FFKM upgrade available) PTFE PEEK FEP Titanium Nitride Aluminium (tubing connectors only) Acrylic (splash guard only)
Maximum particle size	1500 µm † †
Minimum time between measurements	less than 60 sec + +
Dimensions	280 mm x 180 mm x 300 mm (L x W x H)
Mass	5 kg

† Dispersant dependent †† Sample dependent

* Not available for Mastersizer 3000E Basic



The Hydro Insight sits alongside your Mastersizer, allowing you to see beyond particle size distribution to particle images and particle shape data.

Dynamic particle imaging in real time

To develop high-performance products, you need to understand how both particle size and shape are affecting your materials' behavior. The Hydro Insight's dynamic imaging records images of samples in wet dispersion, as well as quantitative particle shape data. By allowing you to observe your particles during laser diffraction measurements, this tool helps you understand your materials better, develop particle sizing methods faster, and simplify your troubleshooting.

- Understand your materials better
- · Optimize your method development
- Be more confident in your product quality
- · Quickly troubleshoot unexpected results
- Speed up your method transfer





Stainless Steel s n-BK7 (Glass

and EN standards. andards

Hydro EV

Flexible volume wet dispersion



Specifications

Parameter Specification 0-3500 rpm † Pump speed range Pump speed resolution +/- 10 rpm Pump speed accuracy +/- 50 rpm Maximum flow rate 1.7 L/min † Sonication power & frequency 40 W max, 40 kHz (nominal) † Volume 250 mL / 600 mL / 1000 mL (using lab beaker) Materials in contact with sample 316 stainless Borosilicate glass Tygon® FKM (cell seal only - FFKM available) PTFE PEEK Titanium Nitride Maximum particle size 2100 µm † † Minimum time between measurements less than 60 sec † † 220 mm x 150 mm x 300 mm (L x W x H) Dimensions 4 kg Mass

The Hydro EV has a unique dip-in centrifugal pump and stirrer design that achieves full and rapid dispersion in standard laboratory beakers, allowing close matching of the dispersant volume to the application requirements. Following measurement, the dispersion head can be raised out of the beaker, enabling quick cleaning and sample recovery.

- Compatible with 250 mL, 600 mL and 1000mL laboratory beakers
- · Patented 40 W in-line sonication probe, for rapid agglomerate dispersion
- Dip-in centrifugal pump and stirrer design
- Sample easily recovered following analysis
- Chemically compatible with a wide choice of organic and inorganic dispersants
- Full software control of pump / stirrer and sonication
- Integral sample tank light.



Hydro SV

Small volume wet sample dispersion



Specifications

Parameter	Specification
Stirrer speed range	0 rpm and 500 – 1800 rpm †
Stirrer speed resolution	+/- 10 rpm
Stirrer speed accuracy	+/- 50 rpm
Sonication power & frequency	N/A
Minimum volume	5.6 mL
Maximum volume	7 mL
Materials in contact with sample	316 stainless steel
	Borosilicate glass
	PTFE (magnetic stirrer bar on
Maximum particle size	200 µm † †
Minimum time between measurements	less than 60 sec † †
Dimensions	110 mm x 280 mm x 210 mm (
Mass	3.05 kg
+ Disasses and a second set the Oscial set	

† Dispersant dependent †† Sample dependent

16

† Dispersant dependent †† Sample dependent

The Hydro SV is a simple, cost effective dispersion unit designed to enable particle size analysis using small volumes of sample and dispersant. It is particularly useful where the amount of sample available for analysis is very limited, or where there are significant environmental or health and safety issues associated with the use of the dispersant required to measure the sample.

- 5.6 mL 7 mL dispersant volume
- Safe and easy sample introduction
- High chemical compatibility
- Software controlled magnetic stirrer for dispersion control
- Sample and dispersant retained for recovery or disposal
- Wash station provided for quick and easy cleaning.



oar only)

mm (L x W x H)

Hydro sm

Manual entry level wet dispersion unit



The Hydro SM is a cost effective wet sample dispersion unit designed for measuring samples in non-aqueous dispersants where solvent usage needs to be minimized.

- Sample volume from 50 mL -120 mL
- Continuously variable single shaft pump and stirrer with digital readout
 Software driven SOPs with appropriate user prompts to assist with adherence to GLP and ensure reproducibility of measurements
- Manual fill, drain and cleaning
- High chemical compatibility.

Specifications

Parameter	Specification
Pump speed range	350-3500 rpm †
Pump speed resolution	+/- 10 rpm
Pump speed accuracy	+/- 20 rpm
Maximum flow rate	2.3 L/min †
Sonication power & frequency	N/A
Maximum volume	120 mL
Materials in contact with sample	316 stainless steel
	Borosilicate glass
	Tygon®
	FFKM
	FKM (cell seal only-FFKM upgrade available)
	Aluminium (cell connectors only)
Maximum particle size	600 µm † †
Minimum time between measurements	less than 60 sec † †
Dimensions (dispersion unit)	175 mm x 140 mm x 390 mm (L x W x H)
Dimensions (controller unit)	180 mm x 225 mm x 80 mm (L x W x H)
Mass (dispersion unit)	8.75 kg
Mass (controller unit)	1 kg



+ Dispersant dependent ++ Sample dependent





Why choose us?

When you make the invisible visible, the impossible is possible.

Our analytical systems and services help our customers to create a better world. Through chemical, physical and structural analysis of materials, they improve everything from the energies that power us and the materials we build with, to the medicines that cure us and the foods we enjoy.

We partner with many of the world's biggest companies, universities and research organizations. They value us not only for the power of our solutions, but also for the depth of our expertise, collaboration and integrity.

With over 2200 employees, we serve the world, and we are part of Spectris plc, the worldleading precision measurements group.

Malvern Panalytical. We're BIG on small™

Service & Support

Malvern Panalytical provides the global training, service and support you need to continuously drive your analytical processes at the highest level. We help you increase the return on your investment with us, and ensure that as your laboratory and analytical needs grow, we are there to support you.

Our worldwide team of specialists adds value to your business processes by ensuring applications expertise, rapid response and maximum instrument uptime.

- Local and remote support
- Full and flexible range of support agreements
- Compliance and validation support
- Onsite or classroom-based training courses
- e-Learning training courses and web seminars
- Sample and application consultancy



Malvern Panalytical

Grovewood Road, Malvern, Worcestershire, WR14 1XZ, United Kingdom

Tel. +44 1684 892456

Fax. +44 1684 892789

Lelyweg 1, 7602 EA Almelo, The Netherlands

Tel. +31 546 534 444 Fax. +31 546 534 598

completeness me without notice. time correctness or material at any accuracy, content in this as to the a the conten warranty change ġ ъ ight any representation reserves the PN12678 construed to imply a. I. Malvern Panalytical written n can be co material. N expre without our , nothing herein c the use of this m the use of itted ation in this material is accurate, for damages in connection with t reof may not be copied or transm contained herein or for been used to ensure that the inform e liable for errors contained herein or I. This publication or any portion the Disclaimer: Although dliigent care has E of this information and we shall not be I Copyright: © 2021 Malvern Panalytical.

www.malvernpanalytical.com