



The WAVEsystem, a Creoptix GCI technology – innovation at your fingertips

The WAVEsystem, a Creoptix GCI technology, pushes the boundaries of affinity range, sample compatibility and sensitivity to deliver a breakthrough level of kinetics analysis. The system's exceptionally high data quality and automated software facilitate drug discovery, enabling you to make new inroads into R&D.

Four complementary components

High signal-to-noise ratio for high sensitivity

- Work with low immobilization levels
- Compatible with large ligand-to-analyte molecular weight (MW) ratios

Temperature controlled autosampler

- No sample evaporation
- 120 hours of unattended operation
- Sample capacity of 96 or 384 well plates



WAVEdelta system with autosampler and WAVEcontrol software.

Innovative microfluidic cartridge

- No-clogging with crude samples
- Fast transitions enabling widest k_d range
- Compatible with harsh solvents

Automated and intuitive software

- waveRAPID full kinetics (k_a , k_d , K_D and R_{max}) from a single well
- Direct Kinetics automated, evidence based data evaluation
- intuitive Wizards for biologics applications
- Ligand Screening and CFCA

Highlights

- Crude samples, harsh chemicals, and particles up to 1000 nm
- Self-contained, compact, disposable cartridge
- Ultra-fast transition times for weak binding interactions
- $\bullet\,$ Superior signal-to-noise ratios (0.01 pg/mm² at 1 Hz)
- Reliable kinetics and binding affinities (Kn) from low pM to low mM with signals below 1 pg/mm²
- Up to 120 hours of unattended operation



WAVEsystem, a Creoptix GCI technology

Next-generation bioanalytical instruments for drug discovery - the wave of the future in kinetics.

Modern label-free technology meets no-clog microfluidics and automated software to provide superior affinity and kinetic data quality and challenging sample compatibility.



WAVEchip

No-clog microfluidic biosensor chips for every need. Experience a new level of flexibility in assay development.



WAVEcontrol

Software for label-free analysis: fast and automated. Complete control of your analysis from start to finish.



WAVEcare

Service and maintenance for smooth operations.

Carefree or basic support for high-quality kinetic data and unparalleled performance.



Powered by GCI technology

The WAVEsystem is engineered around the patented GCI technology. GCI is a label-free detection technology based on waveguide interferometry that measures molecular binding affinity and kinetics with superior resolution in both signal and time compared to other forms of label-free detection.

Learn more about the system's components:



(Creoptix WAVE: Explore the system's components - YouTube)

Together with a temperature-controlled autosampler that can handle 2× 48-vial racks, 96- or 384-well plates – or a combination of your choosing – the WAVEsystem is sensitive enough to work with low immobilization levels and large ligand-to-analyte MW ratios.

"We strive to be the technology leader, providing the best solutions for the most challenging projects. The combination of the GCI technology, the unique chip design and the waveRAPID method are the cutting edge solution for kinetics"

Kaspar Cottier creator of the GCI technology

GCI technology

GCI is a method developed by Creoptix® to monitor and characterize molecular interactions and to determine kinetic rate parameters, affinity constants and concentrations of analyte molecules interacting with an immobilized ligand.

A fresh take on waveguide interferometry

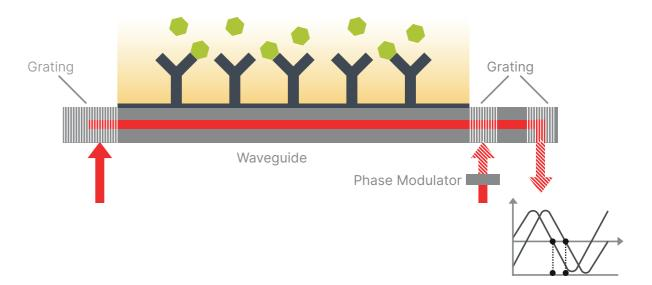
Based on waveguide interferometry, GCI – like other optical label-free methods – measures changes in refractive index within an evanescent field near a sensor surface, which are caused by the displacement of buffer by analyte molecules binding to the ligand immobilized on the sensor surface.

The refractive index changes occurring within the evanescent field of a waveguide result in a change of the light phase, which is read out interferometrically.

Evanescent field

An electromagnetic field, in particular near an optical or waveguide interface, which decays exponentially as the distance to the sensor surface increases.

Unlike other optical label-free techniques, the light travels throughout the waveguide, creating an evanescent wave that spans the entire length of the sensor surface. This allows more binding events to contribute to the overall signal, giving waveguide interferometry an intrinsically higher primary sensitivity for label-free interaction analysis.



The GCI advantage

With classical waveguide interferometry, the perfect alignment of measurement and reference beam is challenging – and sensitive to environmental effects such as temperature shifts or mechanical distortions or vibrations.

Creoptix® GCI technology eliminates these typical alignment issues, enabling robust implementation of waveguide interferometry.

The GCI readout scheme sees the interferogram created in the time domain and directly within the waveguide, instead of being projected onto a camera. This provides a more robust and more sensitive readout compared to classical waveguide interferometry.

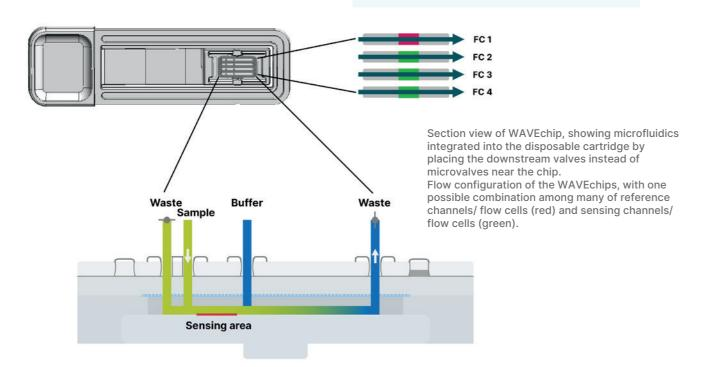
WAVEchip – the no-clog microfluidic sensor chip

The innovative design of our patented microfluidic cartridge supports crude samples, pathogenic samples, harsh solvents, and large particles up to 1000 nm normally only achieved with plate-based assays. The WAVEchips are uniquely designed for the WAVEsystem.

The cartridges contain four flow cells in parallel. Typically, one flow cell is used as a reference to account for bulk effects. You can configure the reference channel freely on the four-channel WAVEdelta system. While the two-channel WAVE only allows the usage of two FC per experiment (FC1 and FC4; FC2 and FC3), the choice for the reference channel is still free.

Compatibility

- 100% serum, plasma and cell supernatant
- Organic solvents, including high percentages of acetonitrile and DMSO
- Viscous detergents and additives to solubilize membrane proteins
- Cell membrane preps, partially solubilized, unpurified material
- VLPs, liposomes, or nanodisks used as solubilization structures
- Large binding partners: nanoparticles and crude membrane preps



WAVEchips – your choice, your benefits

Besides offering unparalleled compatibility, the WAVEchips improve the performance, flexibility and effectiveness of your work.

Performance	Flexibility	Effectiveness
Parallel flow channelsRapid, synchronized	 All-in-one solution for any	 Rapid exchange for fresh, clean
sample transitions	biomolecular interaction Broad range of sensor chip surfaces	microfluidics within minutes No clogging, no downtime

Choosing your WAVEchip

Our WAVEchips are designed with your applications in mind. Choose from our range of products for small molecules, serology, membrane proteins and biologics.

WAVEchip se Quick guide	nsor	Description of chip	Immobilisation modality	Suggested applications
PCP	<u>((4)) /((4))</u>	Quasi-planar PC hydrogel	Amine coupling	Large ligands and/or analytes such as proteo/liposomes
PCP-STA	*(***(********************************	Pre-immobilized streptavidin, quasi-planar PC hydrogel	Biotin	Large biotinylated ligands, analytes such as liposomes, viruses, VLPs
PCP-RST		Regenerable streptavidin surface Quasi-planar PC hydrogel	Biotin	Large biotinylated ligands, ligand screening
PCP-PAG	<u>"e ablitie al হালভাই al</u>	Pre-immobilized fusion protein A/G, quasi-planar PC hydrogel	IgG	For capturing the broadest range of IgG and FC-tagged proteins
PCP-NTA	<u> </u>	Pre-immobilized NTA, quasi-planar PC hydrogel	His-Tag	Large His-tagged ligands, analytes such as liposomes, viruses, VLPs
PCP-LIP	VIVO WITH	Pre-immobilized lipophilic groups, quasi-planar PC hydrogel	Lipid	Hydrophobic (large) ligands such as liposomes, membrane vesicles
PCZ	<u> </u>	Functionalized with a zwitterionic polymer bearing carboxylic acids and tertiary amines in similar densities, quasi-planar PC hydrogel	Amine coupling	Low fouling, ideal for coupling proteins with low isoelectric points or polyanionic ligands
PCL		Low capacity, thick PC hydrogel with a lower amount of negative charges (approx. 25%)	Amine coupling	Complex matrices such as serum, culture supernatant. Requires sulfo-NHS for activation
PCH	\\\\\\\\\\\\\\\\\\\\\\\\\\\\\\\\\\\\\\	Thick PC hydrogel	Amine coupling	Large ligand-to-analyte molecular weight ratio. General purpose
PCH-NTA	XXXXX	Pre-immobilized NTA, thick PC hydrogel	His-Tag	His-tagged ligands. General purpose
PCH-STA	\$\$\\\\\\\\\\\\\\\\\\\\\\\\\\\\\\\\\\\\	Pre-immobilized streptavidin, thick PC hydrogel	Biotin	Biotinylated ligands. General purpose
PCH-RST	\$\$\\\\\\\\\\\\\\\\\\\\\\\\\\\\\\\\\\\\	Regenerable streptavidin surface thick hydrogel	Biotin	Biotinylated ligands. ligand screening
DXP	<u> </u>	Quasi-planar DX hydrogel	Amine coupling	Large ligands and/or analytes such as proteo/liposomes, viruses, VLPS
DXP-STA	XXX	Pre-immobilized streptavidin, thick DX hydrogel	Biotin	Biotinylated ligands. General purpose
DXH	淡淡	Thick DX hydrogel	Amine coupling	Large ligand-to-analyte molecular weight ratio. General purpose

PC- = polycarboxylate

DX- = Carboxymethyldextran

DX coated sensors available upon request

WAVEcontrol – for flexibility and functionality

Move seamlessly from sample to data in a simple stepwise process, generating outputs at the touch of a button. Every step - from assay setup and data evaluation to report writing - is simplified with an intuitive design that mirrors the way you work.

Design your experiment

Use our built-in optimizer to simulate data and get the design right before you begin.

Set up your experiment Let our wizards accelerate

your preparation – or edit

manually for full flexibility

and control.

Apply our predefined models to evaluate the results of your experiments. a customizable PDF or Adjustments can be fully fine-tuned.

Evaluate your data

Report your data

Get access to raw data and export your results in Word format.

Four key benefits

Helpful wizards

Use pH scouting, support for new WAVEchip® types, Ligand Screening, calibration-free concentration analysis and our new wizards to improve time-to-result

· Smoother setup

Copy/paste and import from Excel files for large screens, drag and drop for full flexibility

Improved evaluation

Choose from more models for kinetics and automated evaluation with Direct Kinetics (1-click evaluation tool) Save time and costs Benefit from waveRAPID, a novel method allowing you to obtain kinetics of an interaction by injections from a single well

Innovative software solutions

Our robust and sensitive hardware is complemented by sophisticated software solutions to help you get the most from your analysis.

waveRAPID™ - a new way of measuring kinetics

Instead of relying on a titration series, waveRAPID (Repeated Analyte Pulses of Increasing Duration) injects a single concentration, pulsing the sample over the sensing surface at increasing durations, meaning kinetics can be derived from a single well.

waveRAPID also addresses a fundamental challenge of refractive index-based sensors: liquid refractive index disturbances that need correction. This is especially useful when dealing with molecules that significantly alter the refractive index of the buffers used, such as DMSO. It means there's no need for DMSO buffer correction, making it even easier to prepare your assay.

Benefits for you waveRAPID:

- Run more samples: up to 500 in 24 hours
- one single well (up to 7x less plates)

Direct kinetics - automated, objective data evaluation

Global fitting is the most commonly used data evaluation function in real-time biomolecular interaction analysis. Based on non-linear least-squares fitting, this method finds rates and affinity constants to fit curves as close as possible to the actual data.

Global fitting needs human intervention for obtaining best results and is driven by "what looks good". A welltrained scientist would need 3-5 minutes to analyze one interaction. With Direct Kinetics, instead of optimizing the visuals, the error on the determined parameters is minimized. Dozens of interactions are automatically analyzed in 3-5 minutes.

- Faster assay development: no DMSO correction
- · Cost and time savings: full kinetics from

Benefits for you Direct kinetics:

- · Quick decision making: rapid computation of confidence intervals
- Fewer errors: automated, evidence-based estimation
- Reproducible data: mitigate the risk of over-fitting artifacts

Ligand Screening

A faster, flexible way to screen and characterize antibodies

Multiple analyte injection is the preferred method to screen for binding partners. But it's not suitable for all biological systems. In kinetic analysis, for example, it's important to maintain the same immobilization levels for all antibodies to ensure correct interpretation of the results.

The Ligand Screening Wizard:

- Allows easy and intuitive assay setup by creating a "ligand block", where ligand samples are cycled through the biosensor surface in sequential capture/regeneration steps
- Works in perfect harmony with the "target level" function
- Ensures that ligands are always captured at the same density level for correct data interpretation

CFCA

A calibration-free approach to quantification

CFCA stands for "calibration-free concentration analysis". It's a label-free approach using the relationship between the diffusion properties of the analyte and the absolute analyte concentration. It's useful when:

- · You want to determine only the "active" fraction of a sample
- No satisfactory calibrant is available for the analyte under study
- There's a mismatch between buffers or matrices
- Fast quantification is required without sample purification (e.g. antibodies in serum)



Learn how Ligand Screening provides a faster, flexible way to screen and characterize antibodies: https://www.youtube.com/watch?v=Kn8tvSYcJeA



have a look at our one pager explaining waveRAPID https://view.highspot.com/ viewer/65dd969ae4d7b78546991e47

Small molecules and biologics

Research involving small molecules and biologics comes with specific challenges. The WAVEsystem is designed to meet these – and deliver high-quality results whatever your objectives.

Small molecules - no more hiding

Weak binders, such as those found in fragment-based screening libraries, are typically ranked by affinity rather than kinetics. This is because standard instrumentation lacks the capacity to measure fast off-rates. However, measuring affinity rather than off-rates can generate large numbers of false positive hits, extending workflows and incurring unnecessary costs.

With the industry's fastest kinetics and utmost sensitivity, the WAVEsystem offers a whole new level of previously unattainable interaction data. The WAVEsystem is compatible with the high ligand-to-analyte molecular weight ratios, providing outstanding resolution and reliable kinetics at low immobilization levels for target-to-analyte molecular weight ratios of up to >1000:1. The outcome is increased sensitivity to accurately measure low-potency small molecules or fragments, or targets with low activity.

"Employing a proprietary GCI technology, the Creoptix WAVE provides resolution of fast off-rates up to 10 sec⁻¹. This enables accurate, early stage selection of true hits to greatly increase efficiencies."

Biologics - characterization and quality control

Biologics – such as antibodies, nanobodies, and other large molecules manufactured in living systems – are highly complex. Characterizing them is an important task in drug development and quality control, but it can be a challenge.

With the WAVEsystem, you measure more than just affinity, even in the low pM range, while confirming and enriching ELISA data. Use it to:

- Run slow off-rate analysis of high-affinity binders
- Detect anti-drug antibodies (ADA) in the low ng/ml range
- Identify the most effective antibody pairs in diagnostic development



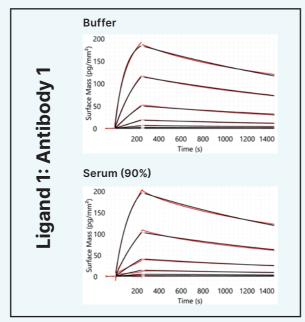
Learn how to determine affinity and binding kinetics of crude samples like cell extracts, serum, plasma, virus-like particles, (in) organic nanoparticles, liposomes and nanodisks directly, reliably and easily:

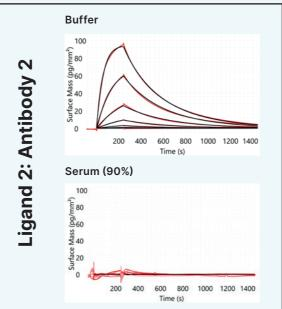
https://www.youtube.com/watch?v=4Ayml3×5fcM

Full kinetic characterization in complex matrix samples

Kinetic characterization of interactions with the respective crude matrix.

Profile biologic reagents in great detail in pure serum (or even plasma).





- Surface: 4PCP WAVEchip (quasi planar)
- Immobilization: amine-coupling
- Ligand: two different IgG antibodies
- Analyte: Protein antigen
- Running buffer:
- PBS-P+
- 90% Bovine Serum
- Double referencing
- Globally fit with 1:1 binding model

Not all antibodies work in a serum or plasma!

No binding detected from mAb 2 when run in serum, demonstrating the importance of antibody profiling in the respective matrix.



Specifications WAVE



Noise (RMS)	<0.01 pg/mm ² @ 1 Hz			
Drift	<0.3 pg/mm²/min			
Readout Frequency	1 Hz, 10 Hz or 40 Hz			
Accesiation Const. Dongs	$k_{\rm a} = 10^2 - 5 \times 10^7 \mathrm{M}^{-1} \mathrm{sec}^{-1}$ (small molecules)			
Association Const. Range	$k_{\rm a} = 10^2 - 3 \times 10^9 \mathrm{M}^{-1} \mathrm{sec}^{-1}$ (large molecules)			
Dissociation Const. Range	$k_{\rm d} = 10^{-6} - 10 \text{ sec}^{-1}$			
Analysis temperature range	15°C - 40°C			
Molecular Weight Limit	No lower limit			
Fluidics				
Flow Channels / Path	2, parallel			
Channel Referencing	1-4 and 4-1 or 2-3 and 3-2			
Flow Cells	Sealed, disposable, integrated into disposable WAVEchip			
Flow Rate	1 – 400 µl/min			
Crude Sample Robustness	Yes			
Sample handling				
Sample Capacity	2x microtiter plates (96 or 384 well, standard or deep well) or vial racks (48 positions of 1.5 ml)			
Buffer	1 buffer			
Degasser	Built-in			
Injection Volume	< 450 µl, 100 µl typical			
Sample Volume Required	Injection volume plus 15-50 µl (application dependent)			
Sample Storage Temperature	Ambient or 4°C – 20°C regulated			
Sample Recovery	Yes			
Automation	120 hours of unattended operation			
Data treatment				
Information Provided	Kinetic affinity ($k_{\rm a}$, $k_{\rm d}$, $K_{\rm D}$)			
Graphs	Real-time curves, multiple curve overlays, fit, report point plots			
Data Extraction	Curves, $k_{\rm a}$, $k_{\rm d}$, $K_{\rm D}$ tables, graphs, reports			
Data Analysis	Fully automated data evaluation			
Kinetic Models	Predefined models including 1:1 interaction, mass transport, heterogenous ligand, conformational change and bivalent			
Direct Kinetic	Yes			
waveRAPID Functionality	No			

Specifications WAVEdelta

General		
Noise (RMS)	<0.01 pg/mm ² @ 1 Hz	
Drift	<0.3 pg/mm²/min	
Readout Frequency	1 Hz, 10 Hz or 40 Hz	
Association Const. Range	$k_{\rm a} = 10^2 - 5 \times 10^7 \text{M}^{-1} \text{sec}^{-1} \text{(small molecules)}$ $k_{\rm a} = 10^2 - 3 \times 10^9 \text{M}^{-1} \text{sec}^{-1} \text{(large molecules)}$	
Dissociation Const. Range	$k_{\rm d} = 10^{-6} - 10 \text{ sec}^{-1}$	
Analysis temperature range	4°C – 45°C (max 15°C below ambient)	
Molecular Weight Limit	No lower limit	
Fluidics		
Flow Channels / Path	4, parallel	
Channel Referencing	Any combination of the 4 channels	
Flow Cells	Sealed, disposable, integrated into disposable WAVEchip	
Flow Rate	1 – 400 µl/min	
Crude Sample Robustness	Yes	
Sample handling		
Sample Capacity	2x microtiter plates (96 or 384 well, standard or deep well) or vial racks (48 positions of 1.5 ml)	
Buffer	Automatic switching between 4 buffers	
Degasser	Built-in	
Injection Volume	< 450 µl, 100 µl typical	
Sample Volume Required	Injection volume plus 15-50 μ l (application dependent)	
Sample Storage Temperature	Ambient or 4°C – 20°C regulated	
Sample Recovery	Yes	
Automation	120 hours of unattended operation	
Data treatment	120 hours of unattended operation	
-	120 hours of unattended operation Kinetic affinity $(k_{\rm a},k_{\rm d},K_{\rm D})$	
Data treatment		
Data treatment Information Provided	Kinetic affinity $(k_{\rm a}, k_{\rm d}, K_{\rm D})$ Real-time curves, multiple curve overlays, fit,	
Data treatment Information Provided Graphs	Kinetic affinity $(k_{\rm a}, k_{\rm d}, K_{\rm D})$ Real-time curves, multiple curve overlays, fit, report point plots	
Data treatment Information Provided Graphs Data Extraction	Kinetic affinity $(k_{\rm a}, k_{\rm d}, K_{\rm D})$ Real-time curves, multiple curve overlays, fit, report point plots Curves, $k_{\rm a}, k_{\rm d}, K_{\rm D}$ tables, graphs, reports	
Data treatment Information Provided Graphs Data Extraction Data Analysis	Kinetic affinity $(k_{\rm a}, k_{\rm d}, K_{\rm D})$ Real-time curves, multiple curve overlays, fit, report point plots Curves, $k_{\rm a}, k_{\rm d}, K_{\rm D}$ tables, graphs, reports Fully automated data evaluation Predefined models including 1:1 interaction, mass transport, heterogenous ligand,	
Data treatment Information Provided Graphs Data Extraction Data Analysis Kinetic Models	Kinetic affinity $(k_{\rm a}, k_{\rm d}, K_{\rm D})$ Real-time curves, multiple curve overlays, fit, report point plots Curves, $k_{\rm a}, k_{\rm d}, K_{\rm D}$ tables, graphs, reports Fully automated data evaluation Predefined models including 1:1 interaction, mass transport, heterogenous ligand, conformational change and bivalent	



Product overview / Order info

Name	Description	Product code			
Devices					
WAVE	Includes WAVEcore (2-channel device) , WAVEsampler (autosampler), WAVEcontrol (2 perpetual software licenses) and warranty coverage for the first 12 months	9005002			
	* Warranty extension to be purchased with device				
WAVEdelta	Includes WAVEcore (4-channel device), WAVEsampler (autosampler), WAVEcontrol (2 perpetual software licenses with waveRAPID functionality, ligand screening and CFCA wizards) and warranty coverage for the first 12 months * Warranty extension to be purchased with device	9005004			
Sensor surfa	, i				
		0000001			
PCP CTA	Quasi-planar PC hydrogel	9060001			
PCP-STA PCP-RST	Pre-immobilized streptavidin, quasi-planar PC hydrogel Regenerable streptavidin surface, quasi-planar PC hydrogel. 50 cycles (includes sensorchip, RST capture solution and regeneration solution)	9060002 9060019			
PCH-RST	Regenerable streptavidin surface, thick hydrogel. 50 cycles (includes sensorchip, RST capture solution and regeneration solution	9060020			
PCP-PAG	Pre-immobilized fusion protein A/G, quasi-planar PC hydrogel	9060003			
PCP-NTA	Pre-immobilized NTA, quasi-planar PC hydrogel	9060004			
PCP-LIP	Pre-immobilized lipophilic groups, quasi-planar PC hydrogel	9060005			
PCZ	Functionalized with a zwitterionic polymer bearing carboxylic acids and tertiary amines in similar densities, quasi-planar PC hydrogel	9060006			
PCL	Low capacity, thick PC hydrogel with a lower amount of negative charges (approx. 25%)	9060007			
PCH	Thick PC hydrogel	9060008			
PCH-NTA	Pre-immobilized NTA, thick PC hydrogel	9060009			
PCH-STA	Pre-immobilized streptavidin, thick PC hydrogel	9060010			
DXP	Quasi-planar DX hydrogel. Available upon request	9060012			
DXP-STA	Pre-immobilized streptavidin, thick DX hydrogel. Available upon request	9060013			
DXH	Thick DX hydrogel. Available upon request	9060014			
Software					
WAVEcontrol 1 Year License	 Enjoy all options for a full year. Includes software updates with bug fixes, stability and usability improvements. Exclude software version upgrades. * In addition to licenses included with system 	9270014			
WAVEcontrol Perpetual license	 Pay once, use as long as you want. Includes software updates with bug fixes, stability and usability improvements. Excludes software version upgrades. * In addition to licenses included with system 	9270013			

Creoptix offers a wide range of service agreements, trainings and maintenance. Please reach out to your contact to decide which solution suits you best.

Discover more

This brochure is designed to offer you an overview of our products and solutions. To learn more, scan the QR codes on the relevant pages or visit our website for the latest updates: About Creoptix | Malvern Panalytical

We've also put together a list of further resources that may be of interest to you:



Kinetics Guide - Binding Kinetics with the WAVEsystem | Malvern Panalytical



How the Creoptix WAVEsystem drove real-time kinetic and affinity analysis for faster and better characterization of candidates – from fragments to biologics: $\underline{https://www.malvernpanalytical.com/en/learn/knowledge-center/customer-stories/CS220810-learn/knowledge-center/customer-stories/CS220810-learn/knowledge-center/customer-stories/CS220810-learn/knowledge-center/customer-stories/CS220810-learn/knowledge-center/customer-stories/CS220810-learn/knowledge-center/customer-stories/CS220810-learn/knowledge-center/customer-stories/CS220810-learn/knowledge-center/customer-stories/CS220810-learn/knowledge-center/customer-stories/CS220810-learn/knowledge-center/customer-stories/CS220810-learn/knowledge-center/customer-stories/CS220810-learn/knowledge-center/customer-stories/CS220810-learn/knowledge-center/customer-stories/CS220810-learn/knowledge-center/customer-stories/CS220810-learn/knowledge-center/customer-stories/CS220810-learn/knowledge-center/customer-stories/custo$ Creoptix-drug-discovery-WAVE



Antibody characterization from COVID-19 patient plasma binding to SARS-COV-2 antigens: https://www.malvernpanalytical.com/en/learn/knowledge-center/technical-notes/TN201124-<u>Creoptix-antibody-characterization-plasma-binding</u>



About Malvern Panalytical

We draw on the power of our analytical instruments and services to make the invisible visible and the impossible possible.

Through the chemical, physical and structural analysis of materials, our high precision analytical systems and top-notch services support our customers in creating a better world. We help them improve everything from the energies that power us and the materials we build with, to the medicines that cure us and the foods we enjoy.

We partner with many of the world's biggest companies, universities and research organizations. They value us not only for the power of our solutions, but also for the depth of our expertise, collaboration and integrity.

We are committed to Net Zero in our own operations by 2030 and in our total value chain by 2040. This is woven into the fabric of our business, and we help our employees and customers think about their part in creating a healthier, cleaner, and more productive world.

With over 2300 employees, we serve the world, and we are part of Spectris plc, the world-leading precision measurement group.

Malvern Panalytical. We're BIG on small™

Service & Support

Malvern Panalytical provides the global training, service and support you need to continuously drive your analytical processes at the highest level. We help you increase the return on your investment with us, and ensure that as your laboratory and analytical needs grow, we are there to support you.

Our worldwide team of specialists adds value to your business processes by ensuring applications expertise, rapid response and maximum instrument uptime.

- · Local and remote support
- Full and flexible range of support agreements
- · Compliance and validation support
- Onsite or classroom-based training courses
- · e-Learning training courses and web seminars
- Sample and application consultancy



Malvern Panalytical

Grovewood Road, Malvern, Worcestershire, WR14 1XZ, United Kingdom

Tel. +44 1684 892456 Fax. +44 1684 892789 Lelyweg 1, 7602 EA Almelo, The Netherlands

Tel. +31 546 534 444 Fax. +31 546 534 598