

OMNISEC SOFTWARE: v11.01 (PSS0051-09) SOFTWARE UPDATE NOTIFICATION

Introduction

This document details the release of software PSS0051-09: v11.01 of the software for the OMNISEC system. It covers software issues fixed and new features introduced. This information is required to perform a risk analysis to determine if the software should be installed. In this risk analysis the benefits of the new features provided and resolved software issues must be weighed against the risk of new issues that may be introduced to vital areas of the software or possible changes to the results of future analysis. Installation instructions are provided.

Installation

It is assumed that you have authority to install or update software within your facility. It is also assumed that you have Administrator rights for the system upon which the software is installed, as this is a requirement of the installation process. If you do not have this authority please consult with your I.T. support department before proceeding.

Minimum System Requirements

Intel Core i7 processor, 4 GB RAM, 500 GB free hard disk space, 1600 x 900 screen resolution running in 16 bit color mode, CD-ROM drive, 1 free USB port, Windows 7 or 10 64bit Professional operating system.

Recommended System Requirements

The recommended computer system requirements for running this software are highlighted in table 1 below.

Table 1: Recommended system requirements for the OMNISEC software.

Feature	Specification
Processor Type	Intel Core i7 processor (Quad Core HT, 3.1 GHz Turbo, with HD Graphics),
Memory	8 GB RAM
Hard Disk Storage	500 GB free hard disk space,
Additional Storage Media	CD-ROM drive,
Display Resolution	1920×1080 full HD screen resolution running in 16 bit color mode,
Connectivity	1 free USB port,
Operating System	Windows 7 or 10 64 bit Professional operating system.



Supported operating systems

OMNISEC software v11 is compatible with Windows 7 or 10. Only 64 bit Professional versions are supported.

Windows XP, Windows Vista, and Windows 8 are not supported.

Supported Languages

English

Installation Instructions

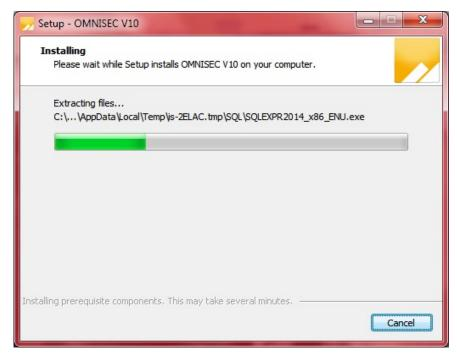
Windows 7 or 10 64 bit Professional

In most cases, OMNISEC should install automatically when the CD is inserted in the drive. If it doesn't, the user can double-click on the installer file, OMNISEC1101.exe, to begin the installation.

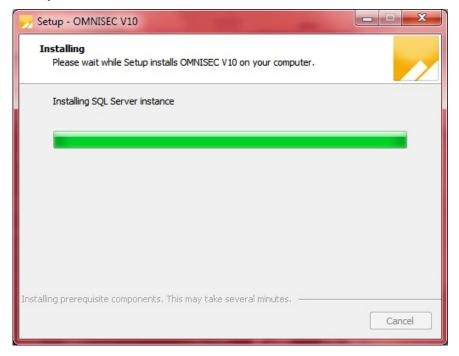


When the Setup window appears, select Next to process. You can select cancel if you would like to stop the setup and continue another time.





Once you have followed all of the instructions and clicked "Install", the software will begin the installation process.

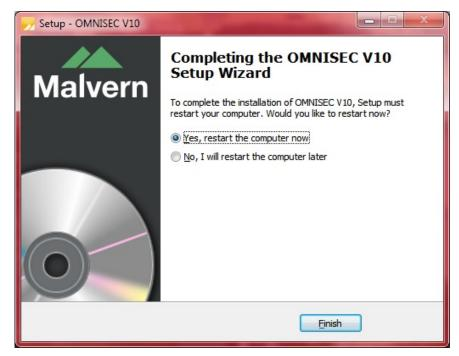


If this is the first time OMNISEC v11 is being installed, it will install a 2014 SQL Server instance. This process may take 10 to 20 minutes to complete.





During the installation, a Windows Security window may appear asking if you would like to install a device. Select "Install" to install the device.



The last section in the Setup window will inform you that the computer needs to be restarted to complete the setup. Once the computer has been fully restarted, OMNISEC v11 will be ready to use.

Connecting the OMNISEC to a PC

With the software installed, the instrument should be connected via the USB port, and the system switched on. If present, turn on OMNISEC RESOLVE first and wait 30 seconds for it to complete its startup. Next, turn on OMINSEC REVEAL and wait 1 minute to allow it to complete its startup and connect to OMNISEC RESOLVE. When the two instruments are connected, the light bars on both instruments should be green.

If this is the first time connecting the instrument to the PC, there will be a message that appears saying "Installing device driver software". The names used to identify the drivers will be "CMULx25", "CHROME TAU A" and "CHROME TAU B". Allow the installation to proceed and do not disconnect the instrument from the PC during this process. Once the drivers have been installed, Windows will indicate that they are ready to use.



Updating the OMNISEC REVEAL firmware

The first time you launch OMNISEC v11 with an OMNISEC REVEAL connected, you may be prompted to install a new version of the instrument firmware.



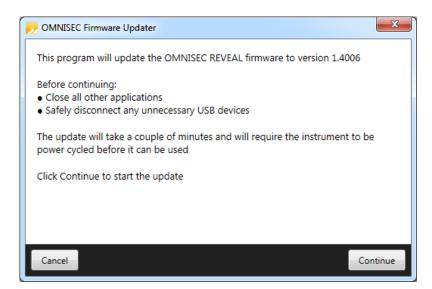
Updating the firmware improves system reliability and compatibility with the version of OMNISEC v11 you have installed on your computer. The update process takes up to 10 minutes and the instrument will need to be power cycled after the update is complete.

Click **OK** to close the OMNISEC application. After a few seconds the OMNISEC Firmware Updater program should automatically launch.

Note:



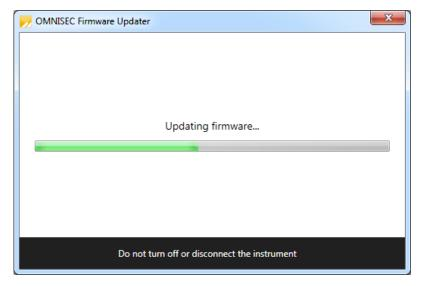
If the OMNISEC Firmware Updater fails to open, or if the updater says it could not detect the instrument, disconnect the instrument, relaunch OMNISEC V11 and reconnect the instrument. You should receive the update prompt to try again.



When the OMNISEC Firmware Updater launches, you should carefully read the information presented to you before continuing.

Click Continue to start the update process.





The update process takes several minutes. It is recommended that you do not do anything else on your computer during the update.

After the firmware update has completed, you will be prompted to power cycle the instrument. Once the power up cycle has completed and you see the green lights on the front of RESOLVE and REVEAL click **Exit** and relaunch OMNISEC v11.



Note:

If the update process fails, you don't see two green lights on the instrument or you are still being prompted to update the firmware, try power cycling the instrument and restarting OMNISEC V11 again.

Uninstall Procedure

The software can be uninstalled using the 'Programs and Features' section of the Windows 7 'Control Panel' or the 'Apps' section of Windows 10 'Settings'.

New Features

This introduces no new features.

Fixed issues

The main issues fixed in this release of the software are listed in Table 3.

Table 3: Bug fixes implemented in OMNISEC 11.01

Reference	Issue	Comment
100579	Error when adjusting the sample sequence	Fixed
110578	Instrument Controls stops responding is MALS is enabled	Fixed



Known Issues

The following software bugs have been discovered within the software, and will be investigated as part of a future release. Please follow the suggested work-around.

Table 4: Known issues in OMNISEC v11.01 software.

Reference	Issue	Workaround
69481	'Printing' reports to PDF uses wrong default filename [Preexisting]	manually filling in the filename
72077	No ability to manually zoom out on the UV Spectrum Map chart	Use the Zoom Back and Full Zoom Out functions in the Ribbon Bar
72688	Current selection in the Data Selector window is lost when toggling the Exclude Baseline Monitors or Exclude Quick Runs options	No workaround
72866	Find Limits fails where the RI signal is inverted and there is a single negative peak with no positive peaks	Set limits manually
73366	Calculation method not refreshed when save permission is denied through access control file	No workaround
74953	When importing archives with baseline monitors, the imported baseline monitors are displayed even though the Exclude Baseline Monitors option is selected	Deselect, then reselect the Exclude Baseline Monitors option to refresh the list
75977	The top of the MALS Fit Order view can be cut off	Resize the view
75978	The MALS fit order slider remains on the Raw data view after switching from a MALS method to a non-MALS method if MALS Model/Fit View window is active	Do not have the MALS Model/Fit View as an active window
75979	Baseline fit order may be incorrect for the number of set baseline points	Delete the baselines and reset them
75981	Legends in the overlay, distribution and derived data plots display nonsensical Analysis numbers to differentiate between multiple selected analysed records	No workaround
79089	After a daylight savings time transition, the time displayed in report printouts still uses the old time zone	After the beginning or end of daylight savings, restart the software to ensure that the new time offset is used
80723	Full detector configuration/presence is not recorded in the database	No workaround
80765	Derived data plot shows kick in logMw trace in some circumstances	No workaround
80874	Windows 10 Style Fixes	No workaround
82352	Can accidentally perform operations with keyboard when control button is focused	No workaround



82353	Baselines may not appear on the Raw Data chart even though the points are set	Switch to a different record then switch back. If the problem remains, restart the software.
82361	Changing the active light scattering detector in an existing method creates an invalid method before it can be recalibrated	No workaround
84117	HiDPI display settings can lock up app with an infinite layout loop on Analysis charts	
	When a user deletes a sequence the samples associated to the deleted sequence is still displayed in database window	No work around
87304	Copy Graph function produces 'fuzzy' graphs	No workaround. Copy from report designer rather than the analysis screen.
	Crash when quickly changing between different Themes in the Options window	Do not change the theme when any data is open or being acquired
	Crash when another Malvern Panalytical instrument is connected to the same PC as an OMNISEC	Do not connect any other instruments to the PC when an OMNISEC is connected
88565	Database Saving with Search Term Returns to unfiltered view	Clear search terms when adding new items to the database.
	Retention volume may fail to calculate on the first sample of a sequence when using a method with manually set detector offsets	No workaround
90230	Limit/baseline changes after license expires causes crash	No work around
	Axis numbers extend past chromatogram window when highlighting	No Workaround
	Multiple limits with narrow distribution WflogMw zoomed out display	No Workaround
92608	SQL Server 2014 Express installation fails	Cycle the PC power and restart the installation
93246	Deleting a recent sequence does not remove it from the Analyze Data list on the Start Page	No workaround
93281	Performing a Full Zoom Out after turning off Auto-Scaling in acquisition does not refresh the axes properly	No workaround
93283	Default Method does not work on MALS 9	No workaround
93497	Error when last MALS point deselected in Model/Fit View	Have at least 1 data point selected
94446	Status bar icons wrap to a second row	Limit the length of the computer/system name. No workaround



95064 User can add unbounded length description in Tools > Database editor dialogs Limit the length of the database item. Database editor dialogs 96583 Unnamed sequences in 10.20 database cause migration to rail No Workaround 96589 Migration from V30 to V31 discards vital validation error information No workaround 96708 Error occurred plotting the selected data No workaround 96817 Index out of range error finding limits on bad baseline data No workaround 96984 Add Baseline Command does not update the baseline No Workaround 97099 APC-REVEAL calibration shifts viscometer signal when using BSA Use a monodisperse sample for calibration. 97390 Crash in Record View on startup No Workaround 97439 Validation Error in Run Conditions when renaming the sequence to the same as the sample name No Workaround 97446 Calculation Methods utility browser is not being disabled No Workaround 98007 Delete does not work correctly on Instrument/experiment The number of times the template is edited is the number of times the user have to select delete to get rid of the template. 98011 Instrument setup browser does not support MPA values No Workaround 98235 Transducer over			
fail	96064		Limit the length of the database item.
information	96583	·	No Workaround
96817 Index out of range error finding limits on bad baseline data 96984 Add Baseline Command does not update the baseline 97099 APC-REVEAL calibration shifts viscometer signal when using BSA 97390 Crash in Record View on startup 97439 Validation Error in Run Conditions when renaming the sequence to the same as the sample name 97446 Calculation Methods utility browser is not being disabled 98007 Delete does not work correctly on Instrument/experiment Setup Methods 98011 Instrument setup browser does not support MPA values 98086 Firmware updater version string out of range 98235 Transducer over pressure protection pop-up displayed as soon as the application is opened 98380 Vapor leak pop-up is not being displayed when software is running a baseline 98333 Fix fatal out of memory exception 98433 Minimum pressure alarm triggers during pump prime 98614 Right-click baseline point counts as baseline change 99104 User must select set on instrument controls to get the temperatures value 99195 Finding Limits and Baseline Dialog locking Audit Validation 99232 Audosampler loop volume setting does not take effect without restarting the software 99380 Modifying the angles used in a MALS method does not No Workaround No Workaround No Workaround	96589		No workaround
96984 Add Baseline Command does not update the baseline 97099 RPC-REVEAL calibration shifts viscometer signal when using BSA 97390 Crash in Record View on startup 97439 Validation Error in Run Conditions when renaming the sequence to the same as the sample name 97446 Calculation Methods utility browser is not being disabled 98007 Delete does not work correctly on Instrument/experiment Setup Methods 98011 Instrument setup browser does not support MPA values 98086 Firmware updater version string out of range 98235 Transducer over pressure protection pop-up displayed as soon as the application is opened 98380 Vapor leak pop-up is not being displayed when software is running a baseline 98383 Fix fatal out of memory exception 98433 Minimum pressure alarm triggers during pump prime 9864 Right-click baseline point counts as baseline change 99104 User must select set on instrument controls to get the temperatures value 99195 Finding Limits and Baseline Dialog locking Audit Validation 99232 Autosampler loop volume setting does not take effect without restarting the software 99380 Modifying the angles used in a MALS method does not 99380 Modifying the angles used in a MALS method does not	96708	Error occurred plotting the selected data	No workaround
P7099 APC-REVEAL calibration shifts viscometer signal when using BSA Crash in Record View on startup No Workaround Validation Error in Run Conditions when renaming the sequence to the same as the sample name No Workaround Calculation Methods utility browser is not being disabled No Workaround Delete does not work correctly on Instrument/experiment Setup Methods No Workaround No Workaround The number of times the template is edited is the number of times the user have to select delete to get rid of the template. P8001 Instrument setup browser does not support MPA values No Workaround Transducer over pressure protection pop-up displayed as soon as the application is opened Transducer over pressure protection pop-up displayed as soon as the application is opened No Workaround Vapor leak pop-up is not being displayed when software is running a baseline No Workaround P8433 Fix fatal out of memory exception No Workaround Set minimum pressure alarm triggers during pump prime Set minimum pressure at 0 during prime. P8614 Right-click baseline point counts as baseline change No Workaround User must select set on instrument controls to get the temperatures value P9105 Finding Limits and Baseline Dialog locking Audit Validation No Workaround P9232 Autosampler loop volume setting does not take effect without restarting the software P9380 Modifying the angles used in a MALS method does not No Workaround	96817	Index out of range error finding limits on bad baseline data	No workaround
97390 Crash in Record View on startup No Workaround 97439 Validation Error in Run Conditions when renaming the sequence to the same as the sample name 97446 Calculation Methods utility browser is not being disabled No Workaround 98007 Delete does not work correctly on Instrument/experiment Setup Methods 98011 Instrument setup browser does not support MPA values No Workaround 98086 Firmware updater version string out of range No Workaround 98235 Transducer over pressure protection pop-up displayed as soon as the application is opened 98340 Vapor leak pop-up is not being displayed when software is running a baseline 98433 Minimum pressure alarm triggers during pump prime Set minimum pressure at 0 during prime. 98614 Right-click baseline point counts as baseline change No Workaround 99104 User must select set on instrument controls to get the temperatures value 99195 Finding Limits and Baseline Dialog locking Audit Validation No Workaround 99330 Modifying the angles used in a MALS method does not No Workaround	96984	Add Baseline Command does not update the baseline	No Workaround
97439 Validation Error in Run Conditions when renaming the sequence to the same as the sample name No Workaround 97446 Calculation Methods utility browser is not being disabled No Workaround 98007 Delete does not work correctly on Instrument/experiment Setup Methods The number of times the template is edited is the number of times the user have to select delete to get rid of the template. 98011 Instrument setup browser does not support MPA values No Workaround 98086 Firmware updater version string out of range No Workaround 98235 Transducer over pressure protection pop-up displayed as soon as the application is opened No Workaround 98340 Vapor leak pop-up is not being displayed when software is running a baseline No Workaround 98383 Fix fatal out of memory exception No Workaround 98433 Minimum pressure alarm triggers during pump prime Set minimum pressure at 0 during prime. 98614 Right-click baseline point counts as baseline change No Workaround 99104 User must select set on instrument controls to get the temperatures value No Workaround 99195 Finding Limits and Baseline Dialog locking Audit Validation No Workaround 99232 Autosampler loop volume setting does not take effect without restarting the software	97099		·
sequence to the same as the sample name	97390	Crash in Record View on startup	No Workaround
Delete does not work correctly on Instrument/experiment Setup Methods Delete does not work correctly on Instrument/experiment Setup Methods P8001 Instrument setup browser does not support MPA values No Workaround P8006 Firmware updater version string out of range No Workaround No Workaround No Workaround No Workaround No Workaround No Workaround P8235 Transducer over pressure protection pop-up displayed as soon as the application is opened Vapor leak pop-up is not being displayed when software is running a baseline Fix fatal out of memory exception No Workaround P8433 Minimum pressure alarm triggers during pump prime Set minimum pressure at 0 during prime. P8614 Right-click baseline point counts as baseline change No Workaround User must select set on instrument controls to get the temperatures value P9105 Finding Limits and Baseline Dialog locking Audit Validation No Workaround No Workaround No Workaround No Workaround No Workaround No Workaround Modifying the angles used in a MALS method does not No Workaround No Workaround	97439		No Workaround
Setup Methods edited is the number of times the user have to select delete to get rid of the template. 98011 Instrument setup browser does not support MPA values No Workaround 98086 Firmware updater version string out of range No Workaround 98235 Transducer over pressure protection pop-up displayed as soon as the application is opened Vapor leak pop-up is not being displayed when software is running a baseline 98383 Fix fatal out of memory exception No Workaround 98433 Minimum pressure alarm triggers during pump prime Set minimum pressure at 0 during prime. 98614 Right-click baseline point counts as baseline change No Workaround 99104 User must select set on instrument controls to get the temperatures value 99195 Finding Limits and Baseline Dialog locking Audit Validation No Workaround 99232 Autosampler loop volume setting does not take effect without restarting the software 99380 Modifying the angles used in a MALS method does not No Workaround	97446	Calculation Methods utility browser is not being disabled	No Workaround
98086 Firmware updater version string out of range No Workaround 98235 Transducer over pressure protection pop-up displayed as soon as the application is opened 98340 Vapor leak pop-up is not being displayed when software is running a baseline 98383 Fix fatal out of memory exception No Workaround 98433 Minimum pressure alarm triggers during pump prime Set minimum pressure at 0 during prime. 98614 Right-click baseline point counts as baseline change No Workaround 99104 User must select set on instrument controls to get the temperatures value 99195 Finding Limits and Baseline Dialog locking Audit Validation No Workaround 99232 Autosampler loop volume setting does not take effect without restarting the software 99380 Modifying the angles used in a MALS method does not No Workaround	98007	· ·	edited is the number of times the user have to select delete to get rid of the
98235 Transducer over pressure protection pop-up displayed as soon as the application is opened 98340 Vapor leak pop-up is not being displayed when software is running a baseline 98383 Fix fatal out of memory exception 98433 Minimum pressure alarm triggers during pump prime 98614 Right-click baseline point counts as baseline change 99104 User must select set on instrument controls to get the temperatures value 99195 Finding Limits and Baseline Dialog locking Audit Validation 99232 Autosampler loop volume setting does not take effect without restarting the software 99380 Modifying the angles used in a MALS method does not No Workaround No Workaround	98011	Instrument setup browser does not support MPA values	No Workaround
soon as the application is opened Vapor leak pop-up is not being displayed when software is running a baseline P8383 Fix fatal out of memory exception No Workaround No Workaround Right-click baseline point counts as baseline change No Workaround Vapor leak pop-up is not being displayed when software is running a baseline No Workaround No Workaround P8433 Minimum pressure alarm triggers during pump prime Set minimum pressure at 0 during prime. No Workaround Vapor leak pop-up is not being displayed when software at 0 during prime. No Workaround No Workaround P9104 P9104 Finding Limits and Baseline Dialog locking Audit Validation No Workaround P9232 Autosampler loop volume setting does not take effect without restarting the software Workaround No Workaround No Workaround	98086	Firmware updater version string out of range	No Workaround
running a baseline P8383 Fix fatal out of memory exception Minimum pressure alarm triggers during pump prime Set minimum pressure at 0 during prime. Right-click baseline point counts as baseline change No Workaround User must select set on instrument controls to get the temperatures value Finding Limits and Baseline Dialog locking Audit Validation No Workaround P9232 Autosampler loop volume setting does not take effect without restarting the software Modifying the angles used in a MALS method does not No Workaround No Workaround	98235		No Workaround
98433 Minimum pressure alarm triggers during pump prime Set minimum pressure at 0 during prime. 98614 Right-click baseline point counts as baseline change No Workaround 99104 User must select set on instrument controls to get the temperatures value 99195 Finding Limits and Baseline Dialog locking Audit Validation No Workaround 99232 Autosampler loop volume setting does not take effect without restarting the software 99380 Modifying the angles used in a MALS method does not No Workaround	98340		No Workaround
98614 Right-click baseline point counts as baseline change No Workaround 99104 User must select set on instrument controls to get the temperatures value 99195 Finding Limits and Baseline Dialog locking Audit Validation No Workaround 99232 Autosampler loop volume setting does not take effect without restarting the software 99380 Modifying the angles used in a MALS method does not No Workaround	98383	Fix fatal out of memory exception	No Workaround
99104 User must select set on instrument controls to get the temperatures value 99195 Finding Limits and Baseline Dialog locking Audit Validation No Workaround 99232 Autosampler loop volume setting does not take effect without restarting the software 99380 Modifying the angles used in a MALS method does not No Workaround	98433	Minimum pressure alarm triggers during pump prime	Set minimum pressure at 0 during prime.
temperatures value 99195 Finding Limits and Baseline Dialog locking Audit Validation No Workaround 99232 Autosampler loop volume setting does not take effect without restarting the software changes are made. 99380 Modifying the angles used in a MALS method does not No Workaround	98614	Right-click baseline point counts as baseline change	No Workaround
99232 Autosampler loop volume setting does not take effect without restarting the software changes are made. 99380 Modifying the angles used in a MALS method does not No Workaround	99104		No Workaround
without restarting the software changes are made. 99380 Modifying the angles used in a MALS method does not No Workaround	99195	Finding Limits and Baseline Dialog locking Audit Validation	No Workaround
	99232		
	99380		No Workaround



99381	Method in record view drop down menu and in calculation method do not match	No Workaround
99383	Changing the MALS model fit does not update the MALS data report automatically	No Workaround
99384	At the end of a sequence MALS green laser on button does not turn off.	No Workaround
99385	Load Axis not functioning	No Workaround
99670	Light scattering laser turns off when sequence paused for over 1 hour	Don't pause sequences for longer than 1 hour.
99677	Software fatal error when standard parameters adjusted	No Workaround
99766	Software crashes if grid column settings file(s) missing	No Workaround
99980	RALS/LALS channels not used correctly in an analysis	No Workaround
100137	New schedule doesn't stop when errors are raised	No Workaround
100533	When instrument method is applied update Target temperatures	No Workaround
100564	Portion of OMNISEC name cut off	No Workaround
100746	Data from baseline monitor acquisition not saved	No Workaround
101098	Not all experiment settings method properties are reportable	No Workaround
101552	Cant adjust sample concentration lower that 0.0xxxxx	No Workaround
101648	Calculation Method - detectors 'active' checkbox gets muddled when sorting	Don't re-sort the method detectors
101956	Baselines being calculated in Get Selection, crash on no selection	No Workaround
101995	When drawing peak limits on chart, the line is not drawn where the mouse is first clicked	No Workaround
102002	Baseline point markers don't show the correct x and y values	No Workaround
102318	Injection Volume set to 100 when stopping Acquisition	No Workaround
102324	Missing audit trails created on database migration	No Workaround
102636	Alarms are not being caught/handled	No Workaround
102999	Non-fatal exception when aborting sequence	No Workaround
103018	Locking Signature 'Lock' Disappears	No Workaround
103398	Failure to save when analyzing an injection stopped by safety event	No Workaround



103588	Signature context menu items do not always respect permissions	No Workaround
104085	Can add sample to a completed sequence without restarting	No Workaround
104258	search in report item selector does not work	Manually select the items that you want in a report.
104346	Application crashes when selecting 'No' to export before delete	No Workaround
104387	Gridlines re-appear after being disabled.	No Workaround
105916	Copying raw data chart from reports gives black boarder	No Workaround
106118	Under pressure alarm not reached in instrument setup template	No Workaround
107349	Experiment settings pane values are not being used when no template is selected	No Workaround
107573	Data Selector - 'From - to' Date is not fetching data correctly	No Workaround
107908	Database upgrade V31 to V33 can fail	No Workaround
108226	Add commas to Molecular weight numbers	No Workaround
108236	Instrument method - default temperatures	No Workaround
108237	Instrument methods - flow rate changes should be to 0.1	No Workaround
108239	Report designer - MALS channels collapse into a sub heading	No Workaround
108252	Experiment Templates - Not displaying the correct template on close and reopen of client	No Workaround



MALVERN PANALYTICAL

Malvern Panalytical Ltd. Grovewood Road, Malvern, Worcestershire, WR14 1XZ, United Kingdom Malvern Panalytical B.V. Lelyweg 1, 7602 EA Almelo, The Netherlands

Tel: +44 1684 892456 Fax: +44 1684 892789 Tel: +31 546 534 444 Fax: +31 546 534 598

info@malvernpanalytical.com www.malvernpanalytical.com

Disclaimer: Although diligent care has been used to ensure that the information in this material is accurate, nothing herein can be construed to imply any representation or warranty as to the accuracy, correctness or completeness of this information and we shall not be liable for errors contained herein or for damages in connection with the use of this material. Malvern Panalytical reserves the right to change the content in this material at any time without notice. Copyright: © 2019 Malvern Panalytical. This publication or any portion thereof may not be copied or transmitted without our express written permission.